

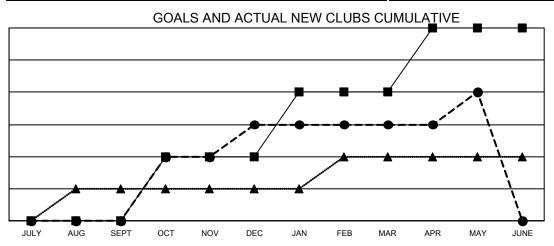
GAT MONTHLY MEMBERSHIP PROGRESS REPORT

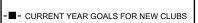
Multiple District 13

Results as of: 5/31/2021

LOCATION: OHIO

Clubs				Members					
RESULTS FOR 2020-2021				RESULTS FOR 2020-2021					
QUARTER	NEW CLUB GOAL	NEW CLUBS	DROPPED CLUBS	QUARTER	BER GROWTH NET GOAL	MEMBER GROWTH ACTUAL	DROPPED MEMBERS ACTUAL (including transfers)		
JULY/AUG/SEPT	0	0	3	JULY/AUG/SEPT	104	118	202		
OCT/NOV/DEC	2	3	7	OCT/NOV/DEC	109	231	423		
JAN/FEB/MAR	2	0	4	JAN/FEB/MAR	75	128	249		
APR/MAY/JUNE	2	1	0	APR/MAY/JUNE	104	104	161		

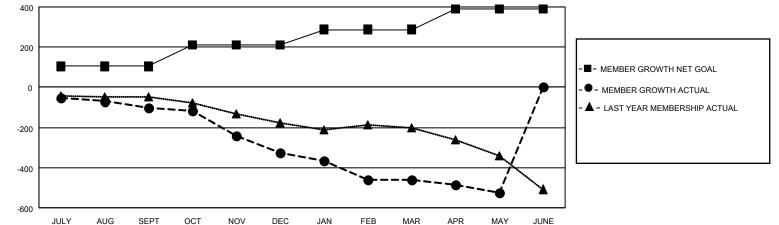




- CURRENT YEAR ACTUAL NEW CLUBS

- LAST YEAR ACTUAL NEW CLUBS





DROPPED CLUBS: 14		161 CLUBS OF 390 ADDED 1 OR MORE	GENDER DISTRIBUTION		
		NEW MEMBERS	MALE	7,186 (70.20%)	
			FEMALE	3,050 (29.80%)	
DROPPED MEMBERS					
DECEASED	175	CLICK HERE FOR CUMULATIVE	TOTAL FAMILY UNIT MEMBERS		2,045
CLUB CANCELLED 117		MEMBERSHIP DATA	FAMILY MEMBERS PAYING HALF		4 9 4 5
OTHER 743					1,045
TOTAL	1,035		2020		

© Copyright 2021, Lions Clubs International, All Rights Reserved.